

Zurich enters into long-term bank distribution agreement with Banco Santander in Latin America

February 22, 2011



Disclaimer and cautionary statement



Certain statements in this document are forward-looking statements, including, but not limited to, statements that are predications of or indicate future events, trends, plans or objectives of Zurich Financial Services Ltd or the Zurich Financial Services Group (the "Group"). Forward-looking statements include statements regarding the Group's targeted profit improvement, return on equity targets, expense reductions, pricing conditions, dividend policy and underwriting claims improvements, as well as statements regarding the Group's understanding of general economic, financial and insurance market conditions and expected developments. Undue reliance should not be placed on such statements because, by their nature, they are subject to known and unknown risks and uncertainties and can be affected by other factors that could cause actual results and plans and objectives of Zurich Financial Services Ltd or the Group to differ materially from those expressed or implied in the forward looking statements (or from past results). Factors such as (i) general economic conditions and competitive factors, particularly in the Group's key markets; (ii) the risk of the global economic downturn and a downturn in the financial services industries in particular; (iii) performance of financial markets; (iv) levels of interest rates and currency exchange rates; (v) frequency, severity and development of insured claims events; (vi) mortality and morbidity experience; (vii) policy renewal and lapse rates; and (viii) changes in laws and regulations and in the policies of regulators may have a direct bearing on the results of operations of Zurich Financial Services Ltd and its Group and on whether the targets will be achieved. Zurich Financial Services Ltd undertakes no obligation to publicly update or revise any of these forward-looking statements, whether to reflect new information, future events or circumstances or otherwise.

It should be noted that past performance is not a guide to future performance.

Persons requiring advice should consult an independent adviser.

This communication does not constitute an offer or an invitation for the sale or purchase of securities in any jurisdiction.

THIS COMMUNICATION DOES NOT CONTAIN AN OFFER OF SECURITIES FOR SALE IN THE UNITED STATES; SECURITIES MAY NOT BE OFFERED OR SOLD IN THE UNITED STATES ABSENT REGISTRATION OR EXEMPTION FROM REGISTRATION, AND ANY PUBLIC OFFERING OF SECURITIES TO BE MADE IN THE UNITED STATES WILL BE MADE BY MEANS OF A PROSPECTUS THAT MAY BE OBTAINED FROM THE ISSUER AND THAT WILL CONTAIN DETAILED INFORMATION ABOUT THE COMPANY AND MANAGEMENT, AS WELL AS FINANCIAL STATEMENTS.

Transaction summary



Scope and structure	 Memorandum of Understanding (MOU) to create "Zurich Santander Insurance America" that is owned 51% by Zurich and 49% by Santander "Zurich Santander Insurance America" to acquire Banco Santander's Insurance Business in Brazil, Mexico, Chile, Argentina and Uruguay, which are to enter into 25-year exclusive¹ bank distribution agreement with Banco Santander affiliates in each country Management control by Zurich, Banco Santander to retain 49% stake
Strategic rationale	 Provides Zurich access to 36m customers, c.5,600 bank branches and over 25,000 ATMs Zurich to become the 4th largest insurer in one of the most attractive insurance regions: 3rd largest in Life, and 6th largest in Non-life as of 2009 Offers a rare combination of high growth potential and strong cash flow generation Leverages Zurich's strong track record in bank distribution and further diversifies Zurich's business mix
Business overview	 GWP 2010: USD 1.9bn: 68% life protection, 30% non-life, 2% savings Brazil pension savings contributions 2010: USD 2.9bn GWP CAGR 2004-2009 for in-scope countries: 45%² Net profit after tax 2010: USD 328m; RoE 2010: 17%
Key financial terms	 Up-front payment of USD 1.67bn for 51% of the insurance business Earn-out payment based on specific profit performance targets spread over 25 years Protection mechanism for under-achievement of specific profit performance targets
Financing and financial impact	 Majority of up-front payment to be from existing cash resources, with the balance financed through issuance of hybrid debt P/E 2010 multiple: 10x (upfront payment); 11-12x (upfront payment + disc. earn-out) Immediately EPS accretive and cash flow positive, minimal solvency impact

¹ Subject to local regulatory requirements

² Calculated in USD, on local stat basis. Excluding Brazil pension contributions. Growth for Brazil adjusted to reflect acquisition of Real Seguros Vida e Previdência



The alliance with Banco Santander:

- Provides a platform for growth with a leading bank in one of the emerging regions with the highest growth potential globally and low penetration
- Achieves immediate scale as Zurich becomes the #4 insurer overall in Latin America in terms of GWP¹
- Leverages Zurich's proven track record in bank distribution in terms of new products, distribution management and strong risk-based return culture
- Meets Zurich's financial hurdles and offers a rare combination of high growth potential and strong cash flow generation
- Further enhances and diversifies Zurich's business mix by increasing:
 - Zurich Group's LatAm GWP by c. 92%²
 - Global Life's LatAm contribution to NBV to c. 20%²
 - Global Life Emerging Market NBV contribution up to c. 35%²
 - Global Life LatAm focus to Brazil, the largest South American economy

¹ Source: Fundación MAPFRE, for 2009; includes VGBL pension product, excludes health. Includes Puerto Rico as part of Latin America.

² On a pro forma 100% basis. GWP as reported for 2010 and excluding pension contributions. NBV 2010 actual for Zurich and estimated for Banco Santander's Insurance Business



Zurich forms alliance with leading bank gaining access to 36 million clients and c. 5,600 bank branches and over 25,000 ATMs

Santander banking position									
Ranking ¹	Country	2010 assets (USD m) ²	Branches 2010 ³	Bank clients (m)	2010 Ioans (USD m) ⁴	Loans CAGR (USD) 04–10 ⁴			
3	Brazil	233,260	3,696	23	99,626	31.5%			
3	Mexico	54,462	1,100	9	18,425	5.7%			
	* Chile	47,184	504	2	33,456	13.7%			
1	Argentina	8,838	282	2	5,038	17.2%			
1	Uruguay	4,462	44	0.2	2,809	15.2%			
3	Region	348,206	5,626	36	159,354	20.9%			

Source: Local regulators, company filings, Santander

¹ Ranking by assets as of 3Q10 according to local regulators, excludes government-owned banks

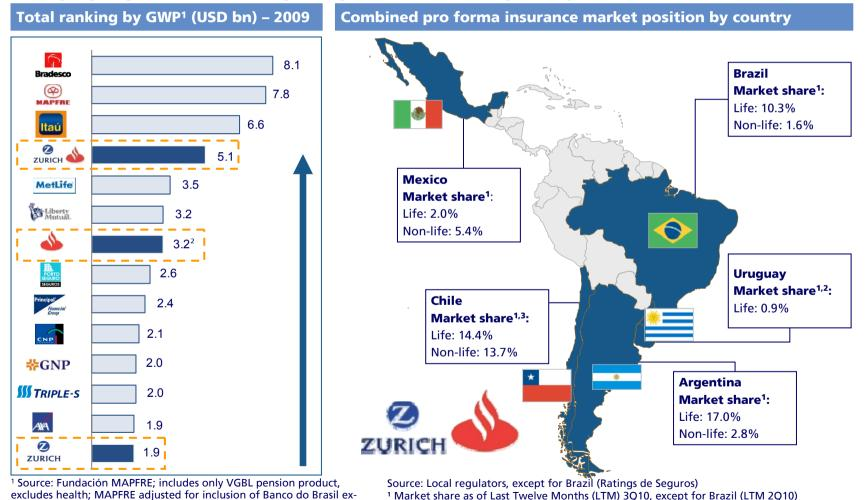
² Assets as per local regulation except Argentina shown Spanish GAAP

³ 2010 branches as per Santander 4Q10 earnings releases; Uruguay 2010 branches as of September

⁴ Gross loans as per local regulation except 2010 Argentina shown Spanish GAAP



This alliance places Zurich as the 4th largest overall insurer in Latin America, one of the emerging regions with the highest growth potential globally and low insurance penetration



Brasilprev, including Brasilveiculos. Principal adjusted for inclusion of Brasilprev (Banco do Brasil). Includes Puerto Rico as part of Latam ² USD 3.5bn including all Brazil pension inflows, not just VGBL product February 22, 2011 Long-term Bank Distri

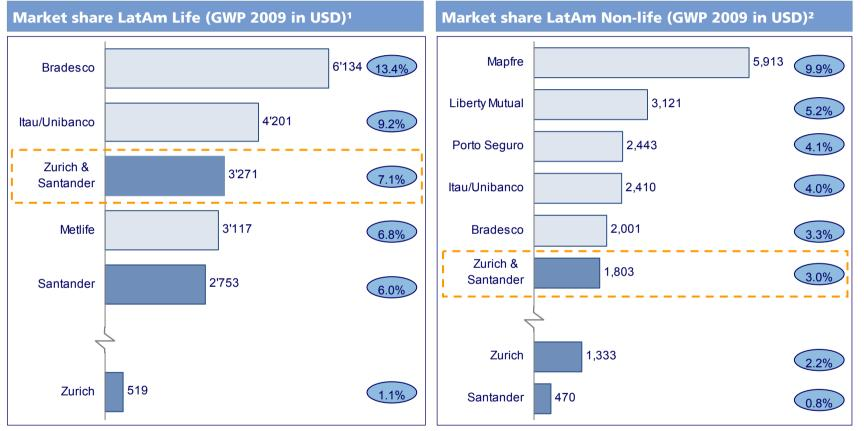
Long-term Bank Distribution Agreement with Banco Santander in Latin America

² Excludes pension operations

³ Including annuities



Combined Zurich and Santander will become the 3rd largest life and the 6th largest non-life insurer



- Bank distribution is the critical channel for life insurance distribution in Brazil and Mexico
- Although a life-weighted transaction, combination with Banco Santander also to improve Zurich's position in the GI segment, increasing its market share in the region to 3.0%

Source: Fundación MAPFRE. Zurich numbers exclude Global Corporate business.

¹ Methodology includes only VGBL pension product, excludes health in Brazil; Banco do Brasil allocated to its strategic partners as per recent transactions

² Banco do Brasil allocated to its strategic partners as per recent transactions, including Brasilveiculos

Business overview



Santander Latam Insurance Business offers a rare combination of high growth potential, strong profitability and cash-flow generation



Source: Local insurance regulators, Santander

¹ Excludes Brazil Pension contributions, historically adjusted to reflect acquisition of Real Seguros Vida e Previdência. On local stat basis.

² Combined ratio includes both life and non-life. Combined ratio excludes Savings & Pensions in all countries. Calculated on NEP basis.

Long-term Bank Distribution Agreement with Banco Santander in Latin America

Business overview



12.9%

7.8%

7.1%

10.0%

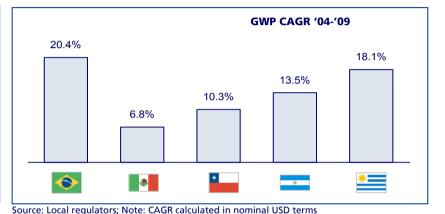
63

Latin America insurance and bank distribution markets have low insurance penetration, have grown significantly and are poised for continued growth

Consistent growth in region (GWP in USDm)¹



Sustainable growth across countries

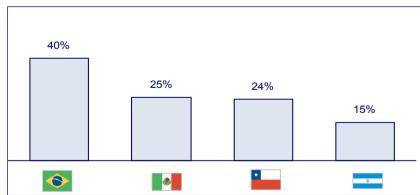


10.4%

Source: Local regulators

¹ Total GWP for Argentina, Brazil, Chile, Mexico and Uruguay. CAGR calculated in USD terms. VGBL not included

Strong bancassurance share across countries – 2009



Source: Local insurance regulators; Note: Pension excluded for Brazil Life. Bancassurance companies considered: **Argentina** – Santander, BBVA, Galicia, Mapfre, Provincia; **Brazil** – Santander, Bradesco, Itau Unibanco, Banco do Brasil, Safra, Caixa; **Chile** – Santander, Banco de Chile, Penta, BBVA, BCI, CorpVida; **Mexico** – Santander, Banamex, Banorte, BBVA Bancomer, HSBC Source: Swiss Re as of 2009

2.0%

3.9%

February 22, 2011

Long-term Bank Distribution Agreement with Banco Santander in Latin America

3.1%

Low insurance penetration – GWP / GDP

2.6%

1.6%

Financial impact and financing



Valuation multiples for 51%

	2010	Upfront payment of USD 1.67bn		Upfront payment + discounted earn-out ²		
Shareholders' equity	USD 1,921m ¹	1.7x		1.9-2.1x		
Tangible Shareholders' equity	USD 1,461m ¹	2.2x		2.5-2.8x		
Net income after tax	USD 328m ¹	10x		11-12x		
Financing Primarily from existing cash resources and balance in hybrid debt issuance						
EPS accretion (for ZFS)	immediately					
Solvency impact	expected to be minimal					

¹ Local stat, on a 100% basis

² Discounted earn-out ranges between approx. USD 220-420m depending on assumptions for discount rate and future f/x rates.

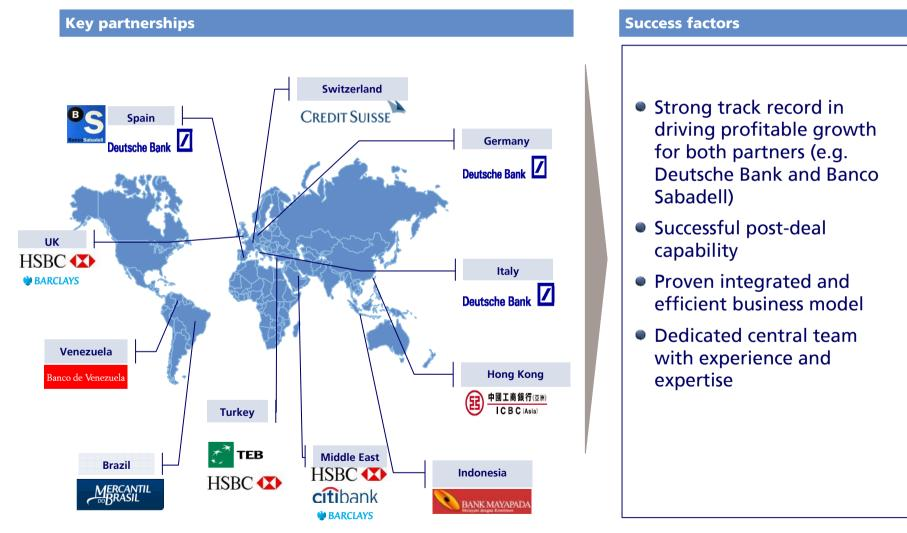


Appendix

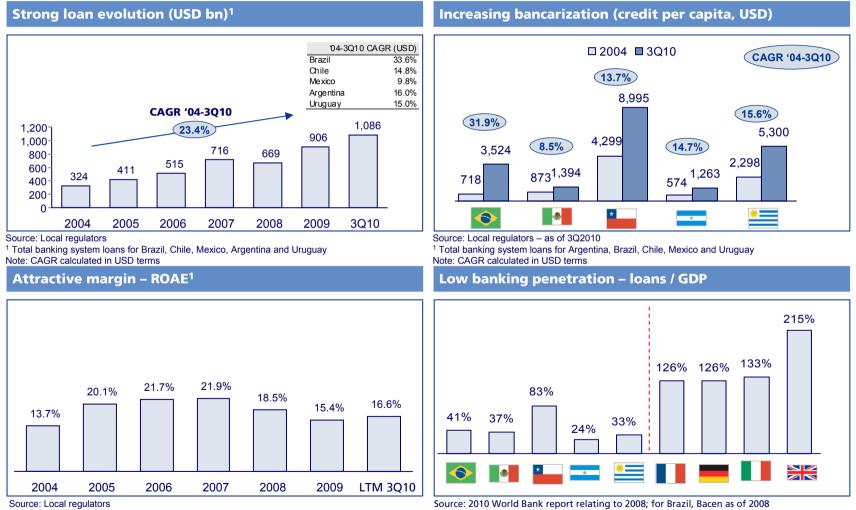


Zurich has a successful track-record in bank distribution





Bank distribution growth prospects supported ZURICH®



¹ Combined Return on Assets Employed (ROAE) for Brazil, Chile, Mexico, Argentina and Uruguay